
Simple Guide to Creating a Happy and Healthy Environment for Your Guppies



GUPPIES CARE GUIDE: Simple guide to creating a happy and healthy environment for your guppies

by Bryce McKenzie

★ ★ ★ ★ ★ 4.8 out of 5 Language : English File size : 662 KB Text-to-Speech : Enabled Screen Reader : Supported Enhanced typesetting: Enabled Print length : 18 pages Lending : Enabled Paperback : 28 pages Item Weight : 2.88 ounces

Dimensions : 5 x 0.07 x 8 inches



Guppies are one of the most popular and beloved aquarium fish, renowned for their vibrant colors, playful nature, and ease of care. However, providing a thriving environment for these small creatures requires more than just a tank and some food. To ensure the well-being and longevity of your guppies, it's essential to understand their specific needs and create a habitat that meets their physical, social, and psychological requirements.

This comprehensive guide will delve into every aspect of guppy care, providing you with the knowledge and tools necessary to create a happy and healthy environment for your finned friends. From tank setup to water parameters, feeding strategies, and disease prevention, we'll cover

everything you need to know to ensure your guppies live long, healthy, and fulfilling lives.

Understanding Your Guppies

Before diving into the specifics of guppy care, it's crucial to gain a deeper understanding of these fascinating creatures. Guppies are social animals that thrive in groups, so keeping them in a school of at least six is essential for their well-being. Males are typically more colorful and have elaborate fins, while females are larger and have a wider body shape.

Guppies are also avid swimmers, so providing them with a spacious tank is essential. They prefer tanks with a length of at least 20 gallons, providing ample room for them to swim and explore. The tank should also have a secure lid to prevent escapes.

Tank Setup

Creating a suitable tank environment is the foundation for happy and healthy guppies. Here are the key considerations for tank setup:

Size

As mentioned earlier, a tank of at least 20 gallons is recommended for a school of guppies. However, the larger the tank, the better. A larger tank provides more space for swimming, reduces overcrowding, and allows for a more diverse ecosystem.

Filtration

A reliable filtration system is crucial to maintain water quality and remove waste. Choose a filter that is appropriate for the size of your tank and the

number of guppies you have. A good rule of thumb is to have a filter that can turn over the tank water at least twice an hour.

Heating

Guppies are tropical fish that prefer water temperatures between 72°F and 82°F. A heater is essential to maintain a consistent temperature within this range. Using a thermometer to monitor the water temperature regularly is recommended.

Substrate

The substrate, or bottom covering of the tank, can impact the health of your guppies. Choose a substrate that is easy to clean and does not trap waste. Gravel, sand, or bare-bottom tanks are all suitable options.

Plants and Decorations

Adding live plants and decorations to the tank provides enrichment and hiding places for your guppies. Plants help to oxygenate the water and provide a natural food source. Some popular plant choices for guppy tanks include Java fern, Our Book Library sword, and water sprite.

Water Parameters

Maintaining optimal water parameters is essential for guppy health. Here are the key parameters to monitor:

pН

Guppies prefer a slightly alkaline pH between 7.0 and 7.5. Use a pH test kit to measure the pH of your tank water regularly and adjust it accordingly using pH buffers or additives.

Hardness

Guppies are adaptable to a wide range of water hardness levels but prefer moderately hard water between 10 and 30 dGH. Test the hardness of your tap water and use a water softener or hardener as needed to achieve the desired hardness level.

Ammonia and Nitrite

Both ammonia and nitrite are toxic to guppies, even in small concentrations. A good filtration system and regular water changes are essential to keep these levels at zero. Use test kits to monitor ammonia and nitrite levels regularly.

Nitrate

Nitrate is a less toxic byproduct of the nitrogen cycle but can still harm guppies in high concentrations. Aim to keep nitrate levels below 20 ppm. Regular water changes will help to control nitrate levels.

Feeding

Guppies are omnivores and require a varied diet to meet their nutritional needs. Here are some feeding guidelines:

Flake Food

Flake food is a convenient and nutritious staple diet for guppies. Choose a flake food specifically formulated for small tropical fish.

Live Food

Live food, such as brine shrimp, daphnia, and bloodworms, provides guppies with essential nutrients and enrichment. Feed live food in

moderation as a supplement to their regular diet.

Frozen Food

Frozen food, such as frozen brine shrimp or bloodworms, is a convenient alternative to live food. Frozen food retains most of the nutrients found in live food.

Feeding Frequency

Feed your guppies several small meals throughout the day, rather than one large meal. This helps to prevent overfeeding and digestive issues.

Disease Prevention

Preventing diseases in your guppies is crucial to maintaining their health and well-being. Here are some proactive measures to follow:

Quarantine New Fish


Quarantine new fish for at least two weeks before adding them to your main tank. This helps to prevent the spread of diseases from new fish to your established population.

Maintain Good Water Quality

Regular water changes and a reliable filtration system are essential for preventing diseases. Clean the tank and gravel regularly to remove waste and debris.

GUPPIES CARE GUIDE: Simple guide to creating a happy and healthy environment for your guppies


by Bryce McKenzie



Language : English : 662 KB File size : Enabled Text-to-Speech Screen Reader : Supported Enhanced typesetting: Enabled Print length : 18 pages : Enabled Lending Paperback : 28 pages : 2.88 ounces Item Weight

Dimensions : 5 x 0.07 x 8 inches





Unlock the Joy of Great Music: Understanding and Enjoying Great Music for the Stage

Experience the transformative power of live music! Delve into the captivating world of stage music, uncovering its secrets and enhancing your...



Spring Awakening: Oberon Modern Plays - A Literary Triumph That Explores the Tumultuous Journey of Adolescence

Spring Awakening: Oberon Modern Plays is a groundbreaking literary work by German playwright Frank Wedekind that has captivated readers and theatergoers for over...